

CX-DE1200 Series Delayed Egress Magnetic Lock





CX-DE1200 Series Single and Double Door Delayed Egress Magnetic Locks are designed to provide the best performance and value in healthcare, childcare, retail, and institutional applications.

The advanced voice prompts and LED countdown timer provide clear, real-time status updates for building occupants. These durable locks come in various models with pre-configured settings, ensuring compliance with NFPA, BOCA, and local Authority Having Jurisdiction (AHJ) requirements.

The CX-DE1200 includes a 90dB sounder and signage, and is now available with optional system accessories and mounting devices for added versatility.



Features

- · Holding force up to 1,200 lbs.
- Field selectable exit delay time 15 / 30 seconds
- Nuisance delay period 1, 2 or 3 seconds
- 75dB voice alerts with LED segment bar displaying countdown time & field selectable languages
- Remote single gang 90dB alarm sounder included in package
- Door position status
- · Bond status
- Remote reset and bypass via keyswitch
- · Automatic / Manual start-up on power restore
- · Vandal resistant proximity trigger sensor
- Auto sensing voltage power input 12/24 VDC
- · Power polarity protection
- Optional connection for auxiliary lock (double leaf door)
- · Hall effect sensor monitoring output
- Anti-tamper status
- Tailgating prevention Door will re-lock as soon as it closes
- Anti-pass back / Auto re-lock: If door doesn't open after the countdown, the door will automatically re-lock

SPECIFICATIONS

VOLTAGE: 12/24 VDC +/- 10% (Auto Sensing)

CURRENT DRAW: 600mA / 350mA DPS RATING: 30 VDC, 0.1A (Max.) ATS RATING: 30 VAC / 42.4 VDC, 5A (Max.)

LOCK STATUS RELAY RATING: 30 VDC, 2A (Max.) ALARM OUTPUT RATING: 30 VDC, 2A (Max.) BOND SENSOR RATING: **CX-DE1200:** 30 VDC, 2A (Max.)

Up to 1,200 lbs. (544 kg.) HOLDING FORCE: TEMPERATURE RANGE: 32°F - 131°F (0°C to 55°C)

90dB Sounder, Stainless Steel, Single Gang Faceplate REMOTE SOUNDER:

DIMENSIONS:

ARMATURE PLATE: 2-5/8"H x 11"W x 1"D (68mm x 280mm x 25mm) 3"H x 11"W x 3"D (76mm x 280mm x 76mm) LOCK:

MODELS	DELAY RELEASE TIME (SECONDS)		NUISANCE DELAY (SECONDS)		RESET AFTER ALARM		LOCK STATUS ON POWER-UP	
	FIXED	SELECTABLE	FIXED	SELECTABLE	FIXED	SELECTABLE	FIXED	SELECTABLE
CX-DE1200/1220-N1		15 or 30		1 or 2		Manual		Locked / Unlocked
CX-DE1200/1220-N2	15			0 or 1		Manual		Locked / Unlocked
CX-DE1200/1220-N3	30			0 or 1		Manual		Locked / Unlocked
CX-DE1200/1220-N4	15			0 or 1		Manual	Unlocked	
CX-DE1200/1220-B1	15			0 or 3	Auto / Manual			Locked / Unlocked
CX-DE1200/1220-B2	30			0 or 3	Auto / Manual			Locked / Unlocked
CX-DE1200/1220-B3	15		0		Auto / Manual			Locked / Unlocked
N# = NFPA COMPLIANCE B# = BOCA COMPLIANCE								

Local Approval: Installations must be approved by the Authority Having Jurisdiction (AHJ). Select the operational mode that meets your application and AHJ approval.

ORDERING INFORMATION

Delayed Egress Maglocks (4 Wall Signs, and 90dB Single Gang Sounder Included)

CX-DE1200 Single Door

Models:





CX-DE1200-N1, CX-DE1200-N2, CX-DE1200-N3, CX-DE1200-N4, CX-DE1200-B1, CX-DE1200-B2, CX-DE1200-B3

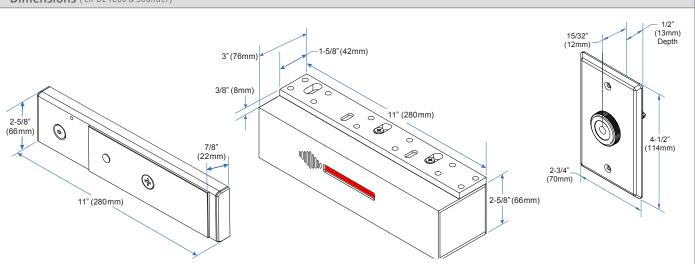
CX-DE1220 Double Door (Single & Tandem)

Models:

CX-DE1220-N1, CX-DE1220-N2, CX-DE1220-N3, CX-DE1220-N4, CX-DE1220-B1, CX-DE1220-B2, CX-DE1220-B3



Dimensions (CX-DE1200 & Sounder)

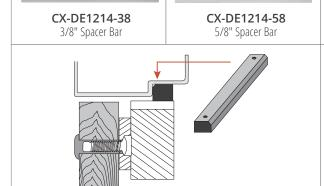


ORDERING INFORMATION

Mounting Accessories

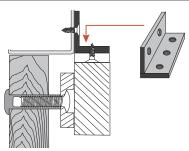
SPACER BARS - Fills the space between the door stop and header jam of the frame to provide a wide flat surface to mount the magnetic lock.

L BRACKETS - Used to mount the magnetic lock to the side of the frame header when the lock cannot be mounted under a header jam of the frame.









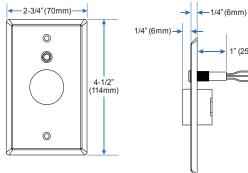
System Accessories

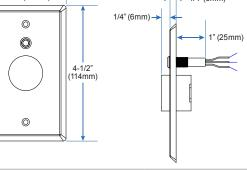
CX-DE502SO

Remote Annunciator for both audio & visual distinction

The stainless steel faceplate has a piezo and tri-color LED





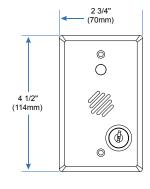


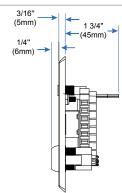
CX-DESPK

Remote Speaker Station for both audio & visual distinction

3 LED color states and 8-ohm speaker for remote messaging

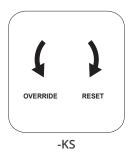


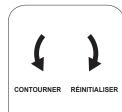




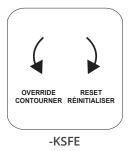
DE Magnetic Lock & Remote Key Switch Kits

Add suffix to Delayed Egress Magnetic Lock model number for single gang Key Switch with (2) NO SPST switches, mortise cylinder, stainless steel faceplate and laser etched graphics.





-KSF





ORDERING INFORMATION

System Accessories

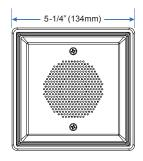
CX-DESPK15/54i

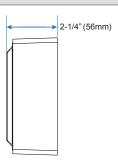
External 15-watt Audio Speaker Station

Surface Mount

Aura[™] PCB feature displays 3 colors for designated states







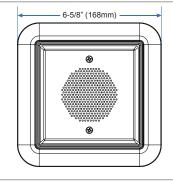
CX-DESPK15/55i

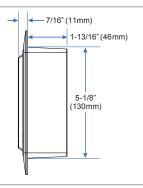
External 15-watt Audio Speaker Station

Flush Mount

Aura[™] PCB feature displays 3 colors for designated states





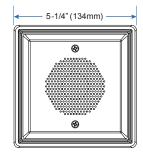


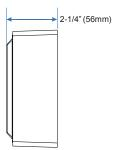
CX-DESPK15SM

External 15-watt Audio Speaker Station

Surface Mount





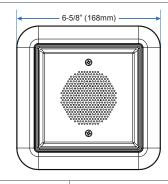


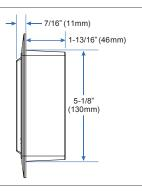
CX-DESPK15FM

External 15-watt Audio Speaker Station

Flush Mount







Included with CX-DE1200 / CX-DE1220

4.5" x 13" (11 cm x 32.8 cm)

4 door signs with 15 or 30 second delay options

PUSH UNTIL ALARM SOUNDS. DOOR CAN BE OPENED IN 15 SECONDS.

PUSH UNTIL ALARM SOUNDS. DOOR CAN BE OPENED IN 30 SECONDS. KEEP PUSHING. THIS DOOR WILL OPEN IN 15 SECONDS. ALARM WILL SOUND.

KEEP PUSHING. THIS DOOR WILL OPEN IN 30 SECONDS. ALARM WILL SOUND.

60-57A027

Delayed Egress Sign 12" x 12" (30.5 cm x 30.5 cm)

Raised lettering and braille written language for the visually impaired.

KEEP PUSHING.
THIS DOOR
WILL OPEN IN
15 SECONDS.
ALARM WILL
SOUND.



Opening New Doors to Innovation, Quality, and Support!

